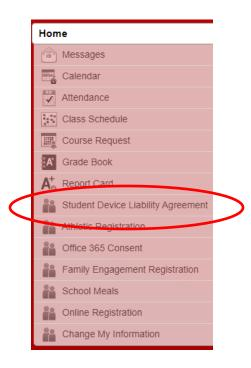
ParentVUE Information for Student Devices

1. Log in to ParentVUE:

parentvue.cobbk12.org

2. Click on Student Device Liability Agreement



3. Click on Student Device Liability Agreement

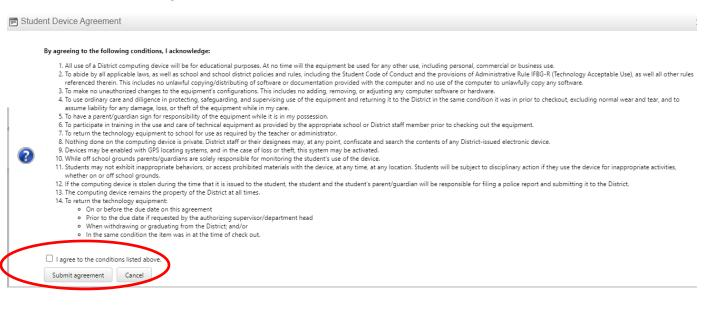
STUDENT DEVICE LIABILITY AGREEMENT

Student Device Liability Agreement

4. Click on Read Agreement




5. Click in the box next to *I agree to the conditions listed above*. Then click *Submit agreement*



6. Click the box next to Opt-in



7. You should see the green message that You have successfully opted-in this student.



By checking the checkbox below, you are allowing CCSD to provide your student with a computing device and agreeing to the CCSD TECHNOLOGY CHECKOUT AGREEMENT (click HERE to view agreement).

Opt-in